GE Intelligent Platforms

QuickPanel View



imagination at work

Open and Connected

You deserve to know how well your manufacturing

is running. Our Operator Interface Solutions make

sure you do it better.



The QuickPanel* View Family

The QuickPanel View bundled visualization solution provides the tools required for today's application needs with a combination of bright touch screen displays, multiple communications options, and Proficy* View – Machine Edition software.

Information Delivery

Acting as the bridge between the enterprise system and the plant floor, QuickPanel View provides information, not just data, that the operators need to run the machines, and that management needs to run their business. The QuickPanel View is a critical link to a well-integrated manufacturing operation.

- Built on Microsoft Windows CE operating system
- Built-in web server accesses data and panels using any standard browser

Scalable

As your information requirements grow, so will your hardware needs. QuickPanel View products are exceedingly scalable to grow with your needs.

- Broad range of display sizes from 6" to 15"
- Choice of Monochrome, Color-STN, or Color-TFT display
- Expandable memory and communications options
- Easy configuration allows you to run the same program on different size models

Seamless Connectivity

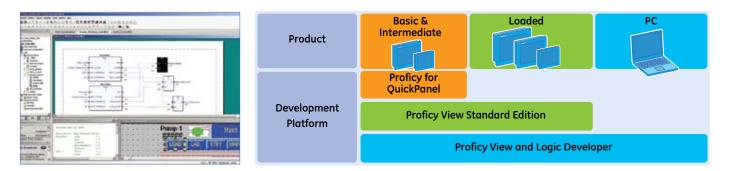
As your need to monitor and collect data grows, you may need to connect to a wide variety of devices. Unless your operator interface has seamless connectivity, you may face delays and headaches. That is why QuickPanel View comes standard with a large number of built-in drivers to connect with the world of automation devices, making it easy to connect to anything.

- Communication drivers over serial and Ethernet
- Communication over fieldbus and vendor specific networks through the addition of a communication expansion card

Other Advantages

We invite you to explore the advantages of QuickPanel View.

- Cost-effective replacement for push buttons and pilot lights
- Data collection, trending, system security and other functions
- Multi-language support
- Migration of applications developed with QuickDesigner*
- Adherence to global standards UL, ATEX, CE



Proficy* Machine Edition

GE's Proficy View – Machine Edition is an automation software breakthrough for HMI programming in an integrated development environment. The intuitive and comprehensive interface speeds development and reduces costs.

Design Full-Featured Machine-Level Graphics

Proficy Machine Edition includes an intuitive machine level HMI called Proficy View. Specifically designed to address the needs of machine-level operator interface and HMI requirements, it boasts an all-inclusive graphics configuration tool that allows you to place objects within the common object repository – the Toolchest. The graphics tool represents shop floor devices such as PLCs, CNCs, motion controllers, marquees, serial devices, and other machine-level components allowing the user to re-use objects so it is easy for you to develop exactly what you need.

Connect to Anything

Your operator interface hardware should not be closed and unfriendly. Proficy View includes a wide range of PLC/device drivers and OPC client/server support, and provides remote connectivity and thin client support for diagnostic and data monitoring. Applications can be developed for QuickPanel, QuickPanel View (Windows CE), and Windows 2000/XP based systems. View supports communication protocols for all major PLCs and includes OPC client and server drivers. It also lets you publish your data and graphical panels over the web to a standard browser.

Make Life Easier

In addition to sharing common development tools, all Proficy Machine Edition components, View, Logic Developer, and Motion Developer, share a common database and common objects across applications, including logic, scripts, and animation. Once a variable is created, it can easily be used in all other components of the project. Using one programming package instead of many reduces difficult integration and reduces the learning curve.

Building your application on industry standards will also simplify your programming. Combining the best of traditional programming and graphics applications with such powerful open industry-standard technologies as COM/DCOM, ActiveX, OPC, and XML, Proficy Machine Edition provides a smooth migration path to the latest development tools.

QuickPanel View



Loaded QuickPanel View

TYPICAL APPLICATIONS

Medium to large applications where communication to multiple devices from different vendors is required. Applications using Programmable Automation Controllers, many I/O, where you need integrated control.

FEATURES

- Connectivity: Serial, Ethernet and Fieldbus networks
- View and VB Scripting
- Compact Flash
- Document Viewers (doc, xls, pdf)
- Historian Collector
- Web Publishing
- View and Integrated Control

AVAILABLE SIZES

15" TFT-Color 12" TFT-Color 8" TFT-Color 6" TFT-Color 6" Mono

Display	IC754V [†] L06MTD	IC754V [†] L06CTD	IC754V [†] F08CTD	IC754V [†] F12CTD	IC754V [†] F15CTD	
Туре	6" Mono	6" Color-TFT	8" Color-TFT	12" Color-TFT	15" Color-TFT	
Resolution	320 x 240 pixels		800 x 600 pixels		1024 x 768 pixels	
Size	5.7" (Diagonal)		8.5" (Diagonal)	12.1" (Diagonal)	15.1" (Diagonal)	
Memory	Memory					
Flash	32 MB		64 MB			
DRAM	32 MB		64 MB			
Expandable	To 64 MB or 96 MB			To 96 MB or 128 MB		
Communications						
Serial: Com #1	RS232/RS485					
Serial: Com #2	RS232					
Ethernet LAN #1	10/100 Mbps					
Ethernet LAN #2	None			10/100 Mbps		
Comm. Expansion (View)	GE Genius, Data Highway Plus, DeviceNet Slave, and PROFIBUS Slave					
USB	V1.1 Compatible					
CompactFlash	One, Type 2					
Environmental						
Operating Temperature	-10 to 60 Deg C (14 to 140 Deg F)	0 to 60 Deg C (32 to 140 Deg F)		0 to 50 Deg C (32 to 122 Deg F)		
Agencies	UL - Class 1 Div 2 (A, B, C, D), ATEX - Class 1 Zone 2, CE Mark					
Environmental	NEMA 4/4x					
Panel Cut-Out (W x H x D)		6.14" × 4.86" × 2.76" 158 mm × 126 mm × 70 mm		11.88" x 8.96" x 2.37" 302 mm x 228 mm x 60 mm	14.93" x 12.03" x 2.78" 379 mm x 305 mm x 71 mm	
Power Requirements	12.0 to 30.0 VDC 24 Watts		12.0 to 30.0 VDC 48 Watts	12 VDC @ +/- 20% c 48 W	or 24 VDC @ +/- 20% /atts	

 † S = Standard overlay, B = Blank overlay, G = GE overlay, K = Kit



Intermediate QuickPanel View

TYPICAL APPLICATIONS

Medium sized applications communicating to multiple devices. Applications using Programmable Automation Controllers or Programmable Logic Controllers.

FEATURES

- Connectivity: Serial, Ethernet
 and Fieldbus networks
- View and VB Scripting
- Compact Flash Card
- Historian Collector
- Expandable Memory
- Web Publishing

AVAILABLE SIZES

12" TFT-Color 12" Mono 8" TFT-Color 6" STN-Color 6" Mono

Display	IC754V [†] I06MTD	IC754V [†] I06STD	IC754V [†] 108CTD	IC754V [†] I12MTD	IC754V [†] I12CTD
Туре	6" Mono	6" Color-STN	8" Color-TFT	12" Mono	12" Color-TFT
Resolution	320 x 240 pixels		800 × 600 pixels		
Size	5.7" (Diagonal)		8.5" (Diagonal)	12.1" (Diagonal)	
Memory	Memory				
Flash	32 MB				
DRAM	32 MB				
Expandable	To 64 MB or 96 MB				
Communications					
Serial: Com #1	RS232/RS485				
Serial: Com #2	None RS232			232	
Ethernet LAN #1	10/100 Mbps				
Ethernet LAN #2	None				
Comm. Expansion (View)	GE Genius, Data Highway Plus, DeviceNet Slave, and PROFIBUS Slave				
USB	None				
CompactFlash	One, Type 2				
Environmental					
Operating	-10 to 60 Deg C	0 to 60 Deg C) Deg C
Temperature	(14 to 140 Deg F)	(32 to 140 Deg F) (32 to 122 Deg F)		2 Deg F)	
Agencies	UL - Class 1 Div 2 (A, B, C, D), ATEX - Class 1 Zone 2, CE Mark				
Environmental	NEMA 4/4x				
Panel Cut-Out (W x H x D)	6.14" x 4.86" x 2.76" 158 mm x 126 mm x 70 mm		8.93" × 7.34" × 3.03" 228 mm × 186 mm × 77 mm		.96" x 2.37" 3 mm x 60 mm
Power Requirements	12.0 to 30.0 VDC 24 Watts		12.0 to 30.0 VDC 48 Watts	12 VDC @ +/- 20% c 48 W	or 24 VDC @ +/- 20% /atts



Basic QuickPanel View

TYPICAL APPLICATIONS

Ideal for small applications. Using point-to-point serial connectivity. QuickDesigner applications.

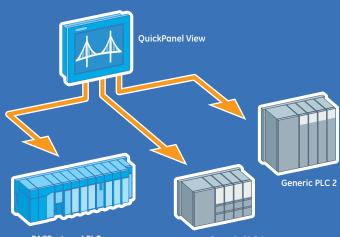
FEATURES

- Serial Interface to PLC
- View Scripting
- View Functionality

		IC754V [†] B06CTD			
Display	IC754V [†] B06MTD				
Туре	6" Mono	6" Color-TFT			
Resolution	320 x 240 pixels	320 x 240 pixels			
Size	5.7" (Diagonal)	5.7" (Diagonal)			
Memory					
Flash	16 MB	16 MB			
DRAM	16 MB	16 MB			
Expandable	No	No			
Communications					
Serial: Com #1	RS232/RS485	RS232/RS485			
Serial: Com #2	None	None			
Ethernet LAN #1	Download Only	Download Only			
Ethernet LAN #2	None	None			
Comm. Expansion (View)	None	None			
USB	None	None			
CompactFlash	None None				
Environmental	Environmental				
Operating Temperature	-10 to 60 Deg C (14 to 140 Deg F)	-10 to 60 Deg C (14 to 140 Deg F)			
Agencies	UL - Class 1 Div 2 (A, B, C, D), ATEX - Class 1 Zone 2, CE Mark	UL - Class 1 Div 2 (A, B, C, D), ATEX - Class 1 Zone 2, CE Mark			
Environmental	NEMA 4/4x	NEMA 4/4x			
Panel Cut-Out (W x H x D)	6.14" x 4.86" x 2.03" 158 mm x 126 mm x 52 mm	6.14" x 4.86" x 2.03" 158 mm x 126 mm x 52 mm			
Power Requirements	12.0 to 30.0 VDC 24 Watts	12.0 to 30.0 VDC 24 Watts			

.

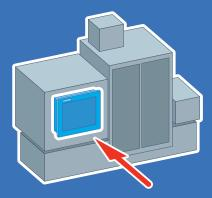
Manage and monitor the process—your way.



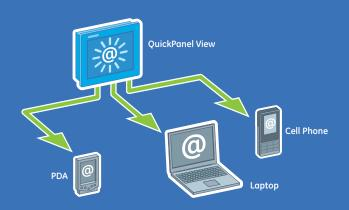
PACSystems' PLC

Generic PLC 1

Build a bridge to all your hardware



Make recipe changes at your machine



Receive alarms, updates and files via email

Current QuickPanel View Drivers Always Keep You Connected







Nobody likes to be told that they cannot do something. That is why we believe in open communications. QuickPanel View can connect with most any plant-floor device. With built-in drivers, it is simple, quick, and always open.

Every manufacturing environment is different. You cannot count on being able to connect your operator interface in the same way every time. Hardware needs change, systems grow, and you do not want to be limited by a proprietary system that only accepts certain protocols.

Open communication means:

- You simply add a driver to the project when adding new hardware.
- You create a Tag Variable once, instead of twice like some other Operator Interfaces.
- Consistency in configuration from driver to driver
- Access to in-depth diagnostics for troubleshooting

CONTROLLER VENDOR	COMMUNICATION MEDIUM	PROTOCOL	
	Serial	DF1, DH485	
Allen-Bradley	Network	DH+(Requires IC754ABD001)	
	Ethernet	ControlLogix Ethernet/IP, TCP/IP	
Automation Direct	Serial	DirectNET, EBC	
Automation Direct	Ethernet	ECOM	
Cutler-Hammer	Serial	Cutler-Hammer	
Fieldbus	DeviceNet – Slave	Requires IC754DVNS01	
Fieldbus	PROFIBUS – Slave	Requires IC754PBSS01	
	Serial	CCM, SNP, SNP-X	
GE	Ethernet	SRTP, EGD	
	Network	Genius (Requires IC754GEN001)	
Honeywell	Ethernet	HC900	
Mitsubishi	Serial	Serial, FX	
Mitsubishi	Ethernet	Ethernet, FX Net	
	Serial	Uni-Telway, Square D, Modbus ASCII, Modbus RTU (Solicited and Unsolicited)	
Group Schneider	Ethernet	Modbus TCP/IP (Solicited and Unsolicited)	
_	Serial	Host Link, Process Suite, FINS	
Omron	Ethernet	FINS	
	Serial	S7 PPI, S7 MPI, Simatic 505	
Siemens	Ethernet	Simatic 505, TCP/IP (Solicited and Unsolicited)	
SIXNET	Ethernet	EtherTRAK	
User Configurable Driver		User Configurable Driver	
	Serial	МР	
Yaskawa	Ethernet	MP	
	Serial	DX	
Yokogawa	Ethernet	DX	

Cables and Accessories

PLC MANUFACTURER	PLC TYPE	PART NUMBER	DESCRIPTION	
		HMI-CAB-C83	8-pin RJ-45Male, RS-422, No simultaneous connection to program port	
	SLC500, 5/01, 5/02, 5/03	HMI-CAB-C84	8-pin RJ-45 Male, RS-422, with simultaneous connection to program port	
Allen-Bradley	SLC5/03, 5/04, ControlLogix	HMI-CAB-C52	9-pin Female, RS-232	
	PLC-5	HMI-CAB-C51	25-pin Female, RS-232	
	FLC-J	HMI-CAB-C53	25-pin Male, RS-232	
	MicroLogix	HMI-CAB-C106	8-pin Circular DIN, RS-232	
	Data Highway Plus	IC754ABD001	Data Highway Plus Communication Card	
Atomation Direct	DL205 and DL305	HMI-CAB-C86	6-pin Male, RJ-11, RS-232	
Atomation Direct	DL305 and DL405	HMI-CAB-C53	25-pin Male, RS-232	
Fieldbus	DeviceNet	IC754DVNS01	DeviceNet Slave Communication Card	
Fieldbus	PROFIBUS	IC754PBSS01	PROFIBUS Slave Communication Card	
		HMI-CAB-C53	25-pin Male, RS-232	
	Series 90* CMM Module	HMI-CAB-C93	25-pin Male, RS-422	
	Series 90-30 and 90-70	HMI-CAB-C82	15-pin Male, RS-422	
GE	Series 90-30	HMI-CAB-C120	6-pin Male RJ-11, RS-232	
	VersaMax [*] CPUs	HMI-CAB-C111	9-pin Male, RS-232	
	VersaMax Nano/Micro	HMI-CAB-C119	8-pin Male RJ-45, RS-232	
	Genius*	IC754GEN001	GE Genius Communication Card	
	0	HMI-CAB-C53	25-pin Male, RS-232	
Mitsubishi	Series A	HMI-CAB-C88	9-pin Male, RS-232	
	Series FX	HMI-CAB-C91	25-pin Male, RS-422	
0	C200H	HMI-CAB-C53	25-pin Male, RS-232	
Omron	CP1H, CPM2, CJ1, CS1	HMI-CAB-C67	9-pin Male, RS-232	
Siemens	500 Series	HMI-CAB-C53	25-pin Male, RS-232	
	TI545-1102	HMI-CAB-C100	9-pin Female, RS-422	
	305 and 405	HMI-CAB-C53	25-pin Male, RS-232	
	S7-200 PPI	HMI-CAB-C110	9-pin Male, RS-422	
Square D SY/MAX	Model 100 and greater	HMI-CAB-C94	9-pin Male, RS-422	
	984, A, B, X	HMI-CAB-C53	25-pin Male, RS-232	
Telemecanique/ Modicon	984 Slot and Compact	HMI-CAB-C58	9-pin Male, RS-232	
	984 Micro	HMI-CAB-C102	8-pin Male RJ-45, RS-232	
	TSX Micro	HMI-CAB-C116	8-pin Male, RS-422	

PART NUMBER	DESCRIPTION		
IC754PCMCIA001	PCMCIA Adaptor for QuickPanel View and Control		
IC754ACC32MEM	Expansion Memory 32 Mbytes		
IC754ACC64MEM	Expansion Memory 64 Mbytes		
IC754ACC06GAS	Gasket for 6 Inch QuickPanel View and Control		
IC754ACC08GAS	Gasket for 8 Inch QuickPanel View and Control		
IC754ACC12GAS	Gasket for 12 Inch QuickPanel View and Control		
IC754ACC15GAS	Gasket for 15 Inch QuickPanel View and Control		
IC754ACC06MNT	Mounting Clips and Power Connector for 6 Inch QuickPanel View and Control		
IC754ACC08MNT	Mounting Clips and Power Connector for 8 Inch QuickPanel View and Control		
IC754ACC12MNT	Mounting Clips and Power Connector for 12 Inch QuickPanel View and Control		
IC754ACC15MNT	Mounting Clips and Power Connector for 15 Inch QuickPanel View and Control		
IC754ACC06BEZ01	Stainless Steel Bezel for 6 Inch STN-Color QuickPanel View		
IC754ACC12BEZ01	Stainless Steel Bezel for 12 Inch TFT-Color QuickPanel View and Control		
IC754ACC12ADP	Adaptor Kit for 12 Inch QuickPanel View and Control into CEIIx Cutout		

1

GE Intelligent Platforms Contact Information

Americas: **1 800 433 2682** or **1 434 978 5100**

Global regional phone numbers are listed by location on our web site at www.ge-ip.com/contact

www.ge-ip.com

©2010 GE Intelligent Platforms, Inc. All rights reserved. *Trademark of GE Intelligent Platforms, Inc. All other brands or names are property of their respective holders.

